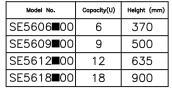


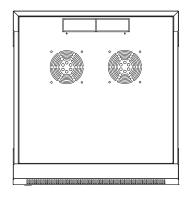
A-A

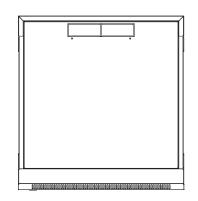
_			_
г	ററ	NI	т
_	ĸIJ	N	

SIDE

BACK







Standard:

Comply with ANSI/EIA
RS-310-D、IEC60297-2、DIN41494;PART1;
DIN41494;PART7

Material:

SPCC Cold Rolled Steel; rails: 1.2mm, others: 1.0mm

Loading capacity:

Static loading: 60KG

TOP

BOTTOM

Feature:

- Flat packing and patent frame, packing time is less than 5 minutes, around 1/3~ 1/4 assembled original volume when flat pack
- Cable entry on both of top cover and bottom panel
- Steel front door, opening direction of door can be changed, turning angle of front door is over 180 degrees
- · Different optional style of doors
- Wall mounted panel, convenience for installation, locked from inside with screw, avoiding to be stolen or accidentally dropped
- · Flat side panel, easy installation
- Installation depth of mounting profile can be available changed
- 19"standard installation;

